

High Country Tek, Inc. Single Channel PWM Controller - PTD-12-C

Electronic Controller Solutions for Mobile, Industrial & Marine Applications.

Application Information:

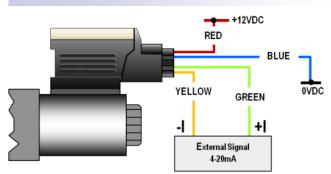
- 12V @ 3amp General purpose open loop single coil valve driver
- Uni directional open loop pump stroker or valve controller
- DIN 43650 footprint for mobile or industrial products
- Accepts noise resilient 4-20mA analog command signal

Product Feature Overview:

- Single PWM output for any make of proportional valve or pump control
- Linear Input to output curve to give best control resolution
- ALL settings by potentiometer under unit translucent lid
- Separate ramp UP and Down adjustments for smooth control
- Pre-connected 3m/10 foot color coded cable for easy connections
- LED diagnostics show full controller operation at all times
- Meets latest CE latest test standards & Sealed to meet NEMA 6P or IP 67

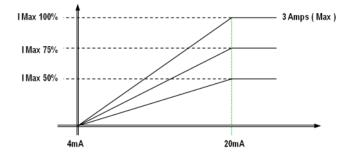


Electrical Connection Diagrams:



NOTES:

- Yellow wire (-ImA) is internally connected to GND(0v) supply 1)
- 4-20mA command is connected between +I and -I 2)



Controller Specification Overview:

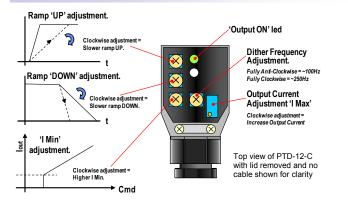
Housing Type:-	HCT unique 'encapsulated' block.
Input Supply Voltage:	12VDC ±20% (Absolute Maximum)
input Supply Voltage.	
Input Supply Current:	Valve Current Setting + 200mA Quiescent (Max)
Output Current:	3 amps typical (36W max)
Command Input Type:	Current only
Command Input Value:	Industry standard 4 - 20mA
	(4mA = off, 20mA = max O/P set by IMax pot.)
Ramp Times:	300mS to ~8 Secs (with I max at 100%)
	Separate UP and Down settings
Dither Frequency :	Adjustable, ~100 to ~250Hz (\pm 20%)
Housing Material:-	High Impact resistance ABS.
Wire Connections:-	3M/10' pre-connected color coded cable
Encapsulation:-	Flameproof epoxy resin filled
Mounting:-	DIN 43650 connector footprint
Temperature range:-	-20 to +70 °C (operational)
NEMA/IP Rating:	NEMA 6 / IP65 when assembled and mounted to coil correctly

Adjust Imax to achieve desired current output for full scale input command



Single Channel PWM Controller - PTD-12-C

Adjustment Guide:



Connection Details:

Controller comes pre-wired with 3Meters / 10 feet of color coded cable that is selected for harsh environments and meets:

4 core, 16/02 with PVC outer protection to Def Standard 16-12 Part 5 (Screened) 2.5 Amps/core @ 70°C Max Operating Temp.



- RED BLUE GREEN YELLOW -
- +V Supply Input
- **GND (0V) Supply Input**
- +ImA Current Input
- -ImA Current Input

NOTE:

-ImA current input is INTERNALLY connected to GND (0v) supply input and is NOT isolated.

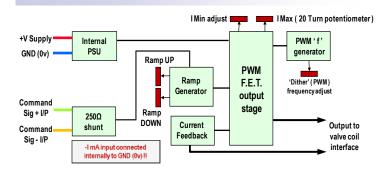
Need More Information ?

For customer service, pricing, order placement and application support, contact us through E-mail at:

www.hctcontrols.com



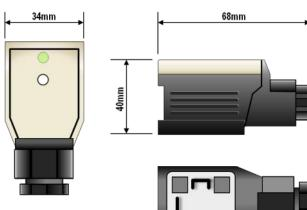
Block Diagram:



- IMax potentiometer is 20 turn with end travel clutch
- All other potentiometers are single turn variety adjust with care
- ALL potentiometers are clockwise to increase respective value
- Unit is fully encapsulated in flame resistant black epoxy resin
- Controller M3 x 40 mounting screw and gasket supplied

Dimensional Data:

Pre-wired cable removed for clarity



Controller interfaces with industry standard DIN 43650 - 3 pin connector as shown



High Country Tek, Inc. 208 Gold Flat Court Nevada City, CA, 95959 Tel: (1) 530 265 3236 Fax:(1) 530 265 3275

Control Solutions

Copyright © High Country Tek, Inc. -

PTD-12-C_Rev_C.pub akes and printing errors. The information in this publication is regularly checked and corrections made in the next issue. Please check our website for latest version. HCT accepts NO liability for technical r